This month we are celebrating Jesus, and we are praising him for what he has done for us. Jesus came to Earth so that we could learn more about God and build a relationship with him, and he gave his life so that we can spend eternity with God.

CONTENTS:


BIBLE STORIES Advent 7-Day Reading Plan1 Surprised by an Angel2-3 Angels Sing to Shepherds 4-6 **DEVOTIONALS** The Star...... 8 **COLORING PAGE** Angel Visits Mary and Jesus Is Born 9-12 **ACTIVITIES** Marble Manger Relay.....14 The Nativity Story Word Search 15-16 (with answer key) Jesus's Life Crossword Puzzle 17-18 (with answer key)

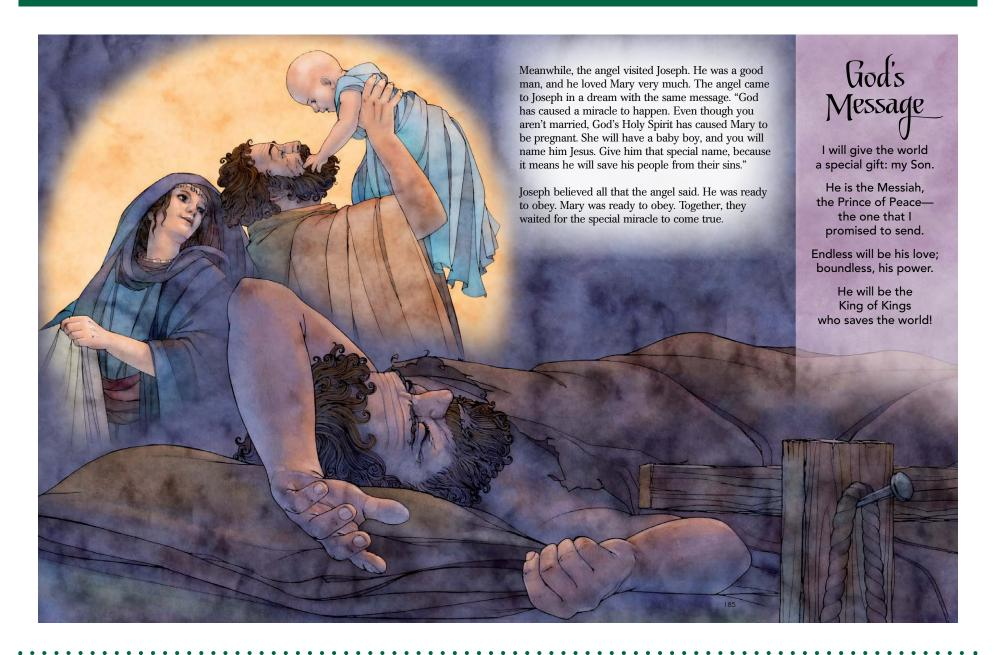
Using your Bible, follow this 7-day reading plan to learn more about the events that took place leading up, during, and after Jesus's birth.

ADVENT

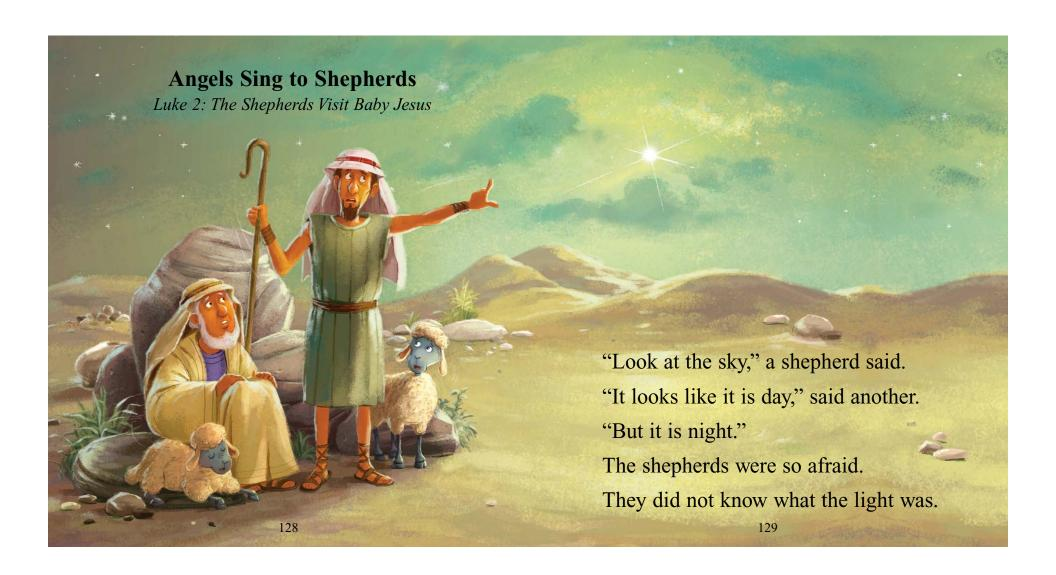
O DAY 1	Isaiah 7:14 & Isaiah 11:1-1 Prophesy of Jesus
O DAY 2	Luke 1:1-25 Birth of John the Baptist Foretol
O DAY 3	Luke 1:26-38 Birth of Jesus Foretold
O DAY 4	Luke 2:1-21 Birth of Jesus
O DAY 5	Luke 2:22-40 Jesus Presented at the Temple
O DAY 6	Matthew 2 Wise Men Visit Jesus
O DAY 7	Luke 2:41-52 Roy Jesus at the Temple

This is the story of how an angel told Mary that she would become the mother of Jesus our Savior.





This story tells us about the first people who were told about Jesus' birth and how they reacted to the news.





"Don't be afraid," an angel said.

"I have something to tell you.

There is a new baby in town.

You should go see him.

He is God's Son."

130



Then more angels came.

They filled the sky.

The angels sang about God.

Then they went away.

131



"Let's go into town," the shepherds said.

"Let's go see God's Son."

The shepherds ran into town.

They found baby Jesus in a barn.

132



The shepherds were so happy

to see God's Son!

They wanted to tell others about Jesus.

They told all the people they could find.

133

Read John 3:16-18 from your Bible before reading this devotional, which teaches us about the gift God has given us through Jesus.

JOHN 4

1303

Jesus Talks With a Woman From Samaria

Now Jesus learned that the Pharisees had heard about him. They had heard that he was gaining and baptizing more disciples than John. ² But in fact Jesus was not baptizing. His disciples were. ³ So Jesus left Judea and went back again to Galilee.

⁴ Jesus had to go through Samaria. ⁵ He came to a town in Samaria called Sychar. It was near the piece of land Jacob had given his son Joseph. ⁶ Jacob's well was there. Jesus was tired from the journey. So he sat down by the well. It was about noon.

⁷A woman from Samaria came to get

some water. Jesus said to her, "Will you give me a drink?" ⁸ His disciples had gone into the town to buy food.

⁹The Samaritan woman said to him, "You are a Jew. I am a Samaritan woman. How can you ask me for a drink?" She said this because Jews don't have anything to do with Samaritans.

¹⁰ Jesus answered her, "You do not know what God's gift is. And you do not know who is asking you for a drink. If you did, you would have asked him. He would have given you living water."

¹¹ "Sir," the woman said, "you don't have anything to get water with. The well is deep. Where can you get this living water? ¹² Our father Jacob gave us



"God so loved the world that he gave his one and only Son. Anyone who believes in him will not die but will have eternal life" (John 3:16).

TODAY'S BIBLE READING: John 3:16-18

OPEN YOUR PRESENT

It's Christmas. Your dad wraps up a big present and puts it in front of you. You look at the present. You pick it up and rattle it. Then you shake your head. "No, I don't want it, Dad," you say. "Take it back."

Would you ever refuse a gift? That would be crazy!

Your heavenly Father has a great Christmas present for you too. But you can't just pick it up and shake it. You have to open it. You have to accept it.

That present is Jesus. He is the best Christmas present ever. Will you believe in him? Will you open up your heart and let him in?

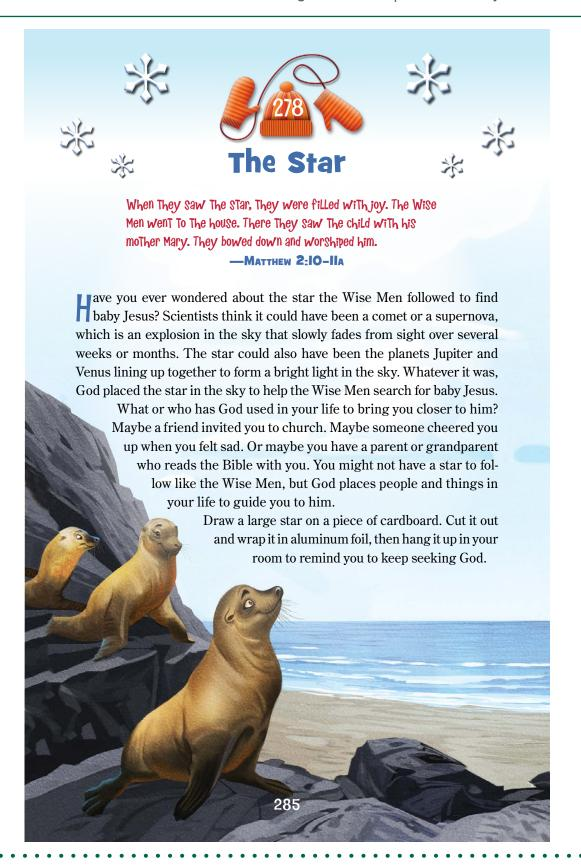
Open your present from God—today!




I have read this devotion.

For your next reading, turn to page 1307. If you want to read more, see 1 John 4:7–12 on page 1564.

This devotional and activity reminds us to always search for Jesus, just as the Wise Men searched for him using the star God placed in the sky.



Mary obeys the message from God and Jesus was born.



Angel Visits Mary and Jesus is Born

God sent the angel Gabriel to a virgin. The girl was engaged to a man named Joseph. The virgin's name was Mary. The angel said, "The Lord is with you." Mary was very upset. But the angel said, "Do not be afraid, Mary. God is pleased with you. You will give birth to a son. You must name him Jesus."

"How can this happen?" Mary asked. The angel answered,

"The Holy Spirit will come to you. The holy


one that is born will be called the Son of God.

Nothing is impossible with God."

"I serve the Lord," Mary answered. "May it happen to me just as you said it would." Then the angel left her.







Caesar Augustus required that a list be made of everyone in the whole Roman world. All went to their own towns to be listed.

Joseph went to Bethlehem, the town of David. He went there with Mary. Mary was engaged to him. She was expecting a baby.

While Joseph and Mary were there, the time came for the child to be born. She gave birth to her first baby. It was a boy. She wrapped him in large strips of cloth. Then she placed him in a manger.

There was no room for them in the inn.



In this activity, you'll create ornaments to hang on your Christmas tree to celebrate Jesus' birth.

CHRISTMAS TREE ORNAMENTS

STUFF YOU NEED:

- Clear glass ornaments (or plastic if you can find some that have removable tops)
- Bottles or tubes of acrylic paint (CAUTION: have children wear old clothes and smocks as this paint will stain)

INSTRUCTIONS:

- 1. Carefully remove the top of the ornament. Pull the top off a little. Then pinch the two wires together to pull the top the rest of the way off.
- 2. Let children pick out their paint colors. Two or three usually work best.
- 3. Let child squeeze paint in the ornament. You can add all of the colors at once because the paint won't mix.
- 4. Have children turn the ornaments being careful not to turn them completely upside down so the paint can spill out. Keep turning until paint covers the entire inside of the ornaments.
- 5. Let the paint dry for an hour or so before putting the top back on the ornaments for your children.

The shepherds were the first to hear the news of Jesus' birth, and they couldn't wait to see their new King and to tell others about him. This fun activity reminds us that we should also be excited to share the news of Jesus.

MARBLE MANGER RELAY

STUFF YOU NEED:

- Six or more people
- Marbles
- Construction paper (one sheet per person)
- Masking tape

INSTRUCTIONS:

- 1. Use the masking tape to mark start and finish lines across the room from each other.
- 2. Split the group into 2 or more groups with each group having at least 3 people.
- 3. Give each player a sheet of construction paper.
- 4. Show how to fold the paper in half lengthwise two times to create a crevice that looks like a manger.
- 5. Remind children that in the Bible story (Luke 2:8-20), the angels brought good news to the shepherds, the shepherds ran off to Bethlehem to see the good news—Jesus in the manger—and then the shepherds told everyone they could find about the good news of a Savior. Your job is to pass the good news (the marble) across the room by rolling it from one manger to another.
- 6. Players stand next to each other, feet touching, and pass the marble from his manger to the next person's manger.
- 7. Once a player passes the marble from his manger to the next person's manger, he or she can run to the head of the line and be ready to receive it, then pass it again.
- 8. If someone loses control of the marble and it falls to the floor, everyone on that team goes back to the start line.
- 9. The first team to make it to the finish line, wins!

ACTIVITIES NI_V

Read about the birth of Jesus in Luke 1:26—2:20 and Matthew 1:18—2:12. Then complete this word search about the nativity story.

THE NATIVITY STORY


Can you find all the words in this word search?

0	W	Ε	А	С	В	Τ	Μ	L	Ε	Μ	А	0	U	0	Α	٧	Д	
I	W	Р	J	Р	Ε	D	J	W	G	Z	Μ	S	R	Υ	K	K	D	А
Α	Ν	G	Ε	L	T	R	L	0	G	S	Ν	А	D	Q	F	L	R	K
Н	Z	L	S	J	Н	G	Р	S	S	W	Τ	А	Ν	Z	0	С	Р	S
Ε	D	٧	U	Ε	L	Ε	D	Z	Н	Ε	А	Н	Z	G	S	Z	Н	Δ
R	Ν	Ε	S	1	Ε	Ν	F	Χ	G	Μ	Р	Α	S	D	Ε	Χ	Χ	٧
0	Α	D	W	Н	Н	L	Χ		Μ	А	А	Н	R		G	R	L	1
D	Z	K	S	L	Ε	1	Q	S	I	R	Τ	Ε	G	D	В	R	٧	0
В	Α	В	Υ	Μ	Μ	G	Н	Z	С	Υ	Н	Α	L	Ε	Χ	Z	С	R
А	R	R	S	Τ	А	R	1		١	Р	Μ	0	Р	Μ	Ν	Χ	Ε	Τ
Ν	Ε	С	S	٧	R	R	Ν	0	Ε	Τ	D	R	Ε	Д	Μ	D	Ν	Z
Μ	Т	Z	Z	Υ	Z	Ε	Ν	Н	В	U	U	J	R	Τ	А		S	J
F	Н	D	Μ	С	R	Н	S	С	W	W	Τ	W	Р	Н	Q	R	U	F
J	С	0	Т	Ε	Ε	U	G	Μ	0	С	Н	F	J	Ν	Α	Υ	S	Δ
	R	Н	В	Р	Μ	Ε	G	Н	I	I	Ν	С	Ε	Ν	S	Ε	W	W

Savior Jesus Mary Joseph Shepherds Magi Sheep Inn Manger Census Bethlehem Angel Star Baby Herod Dream Gold Incense Myrrh Nazareth


THE NATIVITY STORY Answer key

Can you find all the words in this word search?



Jesus	Mary	Joseph	Savior
Shepherds	Magi	Sheep	lnn
Manger	Census	Bethlehem	Angel
Star	Baby	Herod	Dream
Gold	Incense	Myrrh	Nazareth

Use your Bible to look up the verses to help solve this crossword puzzle. Along the way, you will learn about Jesus's life.



Can you figure out the crossword puzzle?

2. Jesus was born in the town of _____ (Luke 2).

ACROSS

5.	Forty days after he rose from the dead, Jesus went back up to
	heaven, and a hid him from the disciples' sight (Acts 1)
6.	In the desert, Jesus fasted for days before the Devil
	began to tempt him (Matthew 4).
7.	When Jesus was transfigured on the mountaintop and some
	of the disciples saw his glory, his clothes became dazzling
	(Mark 9).
10.	While Jesus was on trial, Peter disowned him times,
	saying that he didn't know Jesus (Mark 14).
14.	At the Last Supper, Jesus and his disciples gathered in an uppe
	room to share a special meal called the (Luke 22).
15.	After his friend died, Jesus raised him from the dead
	(John 11).
17.	Jesus was baptized in the River by his cousin, John
	the Baptist (Matthew 3).
18.	To escape from King Herod, Jesus's parents took him to

DOWN

 Jesus performed his first miracle at a ______ in the town of Cana, where he turned water into wine (John 2).

anointed one") and the Son of God (Matthew 16).

__ (which means "the

19. Peter said that Jesus was the ___

	, and the second most important one is to love your
	neighbor (Mark 12).
4.	When some men with a paralyzed friend could not get into
	a crowded house to see Jesus, they dug a hole through the (Mark 2).
5.	Joseph, who raised Jesus as his son, was a, and
	Jesus became one too (Matthew 13; Mark 6).
8.	Jesus told his disciples that he was going away to prepare a
	place for them in his Father's, (John 14).
9.	When Jesus was twelve years old and his parents were looking
	all over for him, they found him in the courts of the
	(Luke 2).
11.	When the women went to Jesus's tomb on Sunday morning, an
	angel told them, "He is not here; he has" (Matthew 28)
12.	After King Herod died, Jesus's parents took him home to
	, and he grew up there (Matthew 2).
13.	As Jesus was crucified, the sign above him read, "This is Jesus,
	th - f th - 1" (N4-44 07)

14. When Jesus called some fishermen to be his disciples, he told

them, "From now on you will fish for $___$ " (Luke 5).

boat; then he calmed the wind and the waves (Mark 4).

 One of Jesus's disciples, named ______, betrayed him by guiding soldiers and officials to a garden so they could arrest

16. During a terrible storm, Jesus was ____

him (John 18).

 ${\it 3.}\,\,$ Jesus taught that the most important command is to love the

__ in the back of the

JESUS'S LIFE

Answer Key

